

# Modular Cooking Range Line 700XP Electric Chip Scuttle

ITEM #		
MODEL #		
NAME #		
SIS #		
AIA#		



371086 (E7CSEDC000)

Electric Chip Scuttle Top with

# **Short Form Specification**

#### Item No.

Heating via infrared heating elements positioned on the back of the unit. Perforated false bottom GN 1/1 specially shaped for easier food collection. One piece pressed worktop in 1.5 mm thick stainless steel. Easy to use control panel with ON/OFF switch. Exterior panels in stainless steel with Scotch Brite finish. Right-angled side edges to allow flush-fitting junction between units.

## **Main Features**

- Recommended for use next to a fryer to allow excess oil to drip in the well basin.
- Unit to have infrared heating elements positioned on the back of the unit to keep servings warm until ready to be plated and served.
- Well able to contain 1/1 GN container with a maximum height of 150 mm.
- Easy-to-use control panel.
- Unit supplied with a perforated GN 1/1 false bottom specially shaped for easier food collection.
- All major compartments located in front of unit for ease of maintenance.
- Suitable for countertop installation.

## Construction

- One piece pressed 1.5 mm work top in Stainless steel.
- All exterior panels in Stainless Steel with Scotch Brite finishing.
- Model has right-angled side edges to allow flush fitting joints between units, eliminating gaps and possible dirt traps.
- IPx4 water protection.

APPROVAL:





# Modular Cooking Range Line 700XP Electric Chip Scuttle

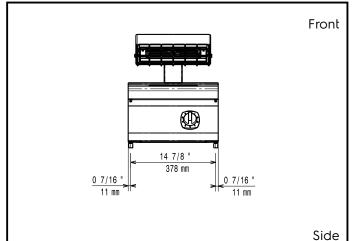
# **Optional Accessories**

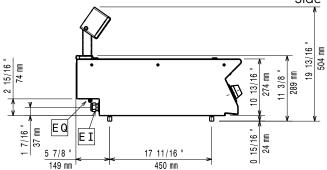
• Junction sealing kit		PNC 206086	
• Support for bridge	type installation,	PNC 206137	
800mm		D. 10.00 (170	_
<ul> <li>Support for bridge 1000mm</li> </ul>	type installation,	PNC 206138	
<ul> <li>Support for bridge</li> </ul>	type installation	PNC 206139	
1200mm	type installation,	FINC 200137	_
• Support for bridge	type installation,	PNC 206140	
1400mm	,,,,,,,,,,,,,,,,,,,,,,,,,,,,,,,,,,,,,,,		
• Support for bridge	type installation,	PNC 206141	
1600mm			
• Support for bridge	type installation,	PNC 206154	
400mm	/ 00	DNC 20/707	
Chimney upstand, 4		PNC 206303	
Right and left side I		PNC 206307	
Back handrail 800	mm	PNC 206308	
<ul> <li>Frontal handrail, 40</li> </ul>	)0mm	PNC 216046	
• Frontal handrail, 80	00mm	PNC 216047	
• Frontal handrail, 120	00mm	PNC 216049	
• Frontal handrail, 16	00mm	PNC 216050	
• Large handrail - po	ortioning shelf,	PNC 216185	
400mm	-		
• Large handrail - po	ortioning shelf,	PNC 216186	
800mm			_
2 side covering par	nels for top	PNC 216277	
appliances			



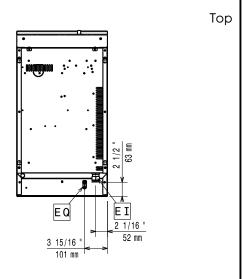


# Modular Cooking Range Line 700XP Electric Chip Scuttle





Electrical inlet (power)



## **Electric**

Supply voltage:

371086 (E7CSEDC000) 220-230 V/1 ph/50-60 Hz

156 mm

1 kW Electrical power max.: **Total Watts:** 1 kW

Predisposed for:

## **Key Information:**

Usable well dimensions

(width): 306 mm Usable well dimensions

(height):

Usable well dimensions 510 mm (depth): External dimensions, Width: 400 mm External dimensions, Depth: 730 mm External dimensions, Height: 250 mm

Net weight: ISO 9001; ISO 14001 kg

Shipping weight: 27 kg Shipping height: 650 mm Shipping width: 460 mm Shipping depth: 820 mm Shipping volume: 0.25 m<sup>3</sup>

If appliance is set up or next to or against temperature sensitive furniture or similar, a safety gap of approximately 150 mm should be maintained or some form of heat

insulation fitted.

Certification group: ECS7







